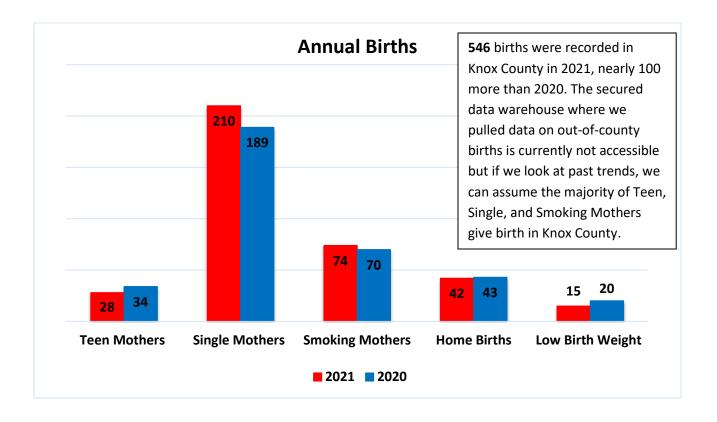
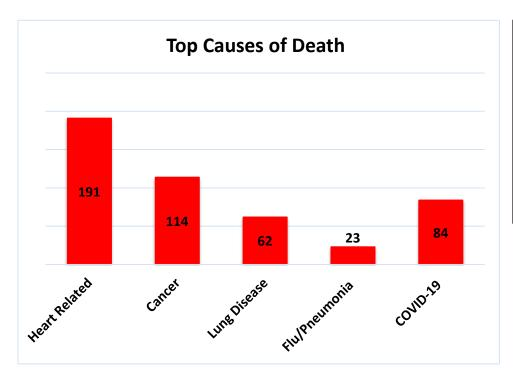


**2021 Annual Statistics Report** 

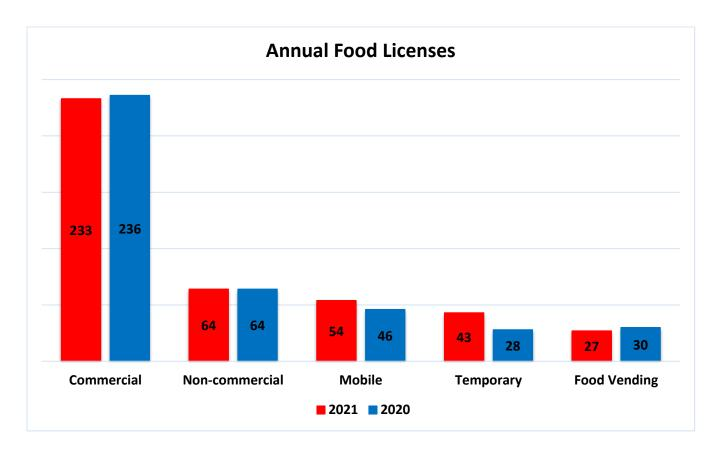
#### **Vital Statistics**

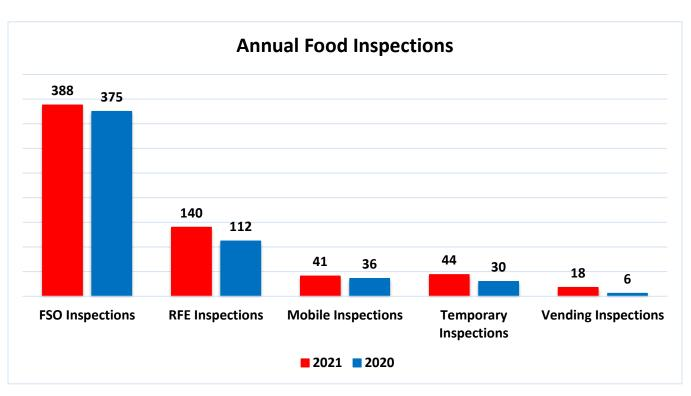


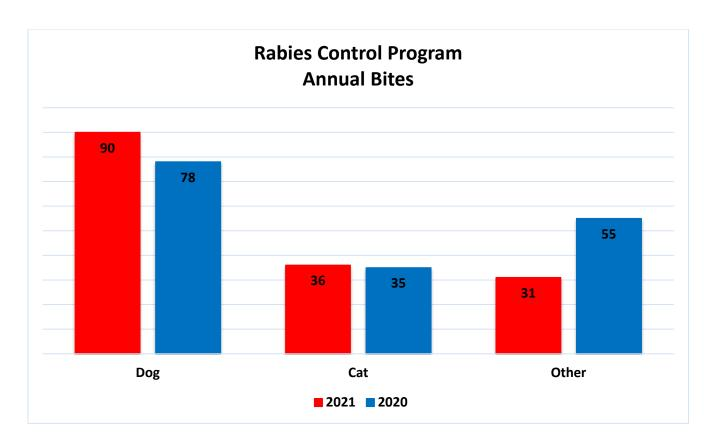


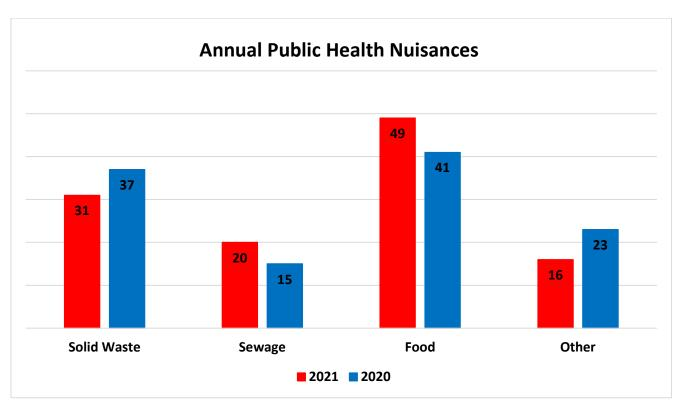
653 deaths occurred in Knox County in 2021. Heart related remained the leading cause of death, followed by cancer, with brain cancer as the leading cause of cancer deaths. There were 84 COVID-19 deaths in the county in 2021, a decrease from 124 COVID-19 deaths in 2020

### **Environmental Health**

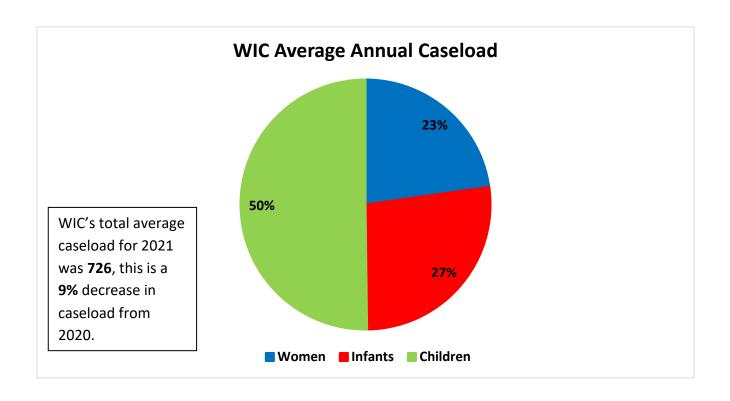




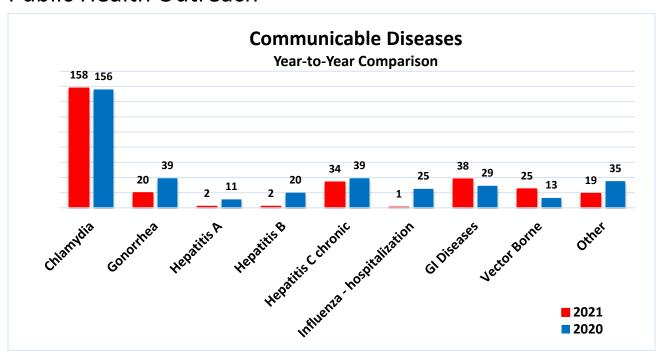


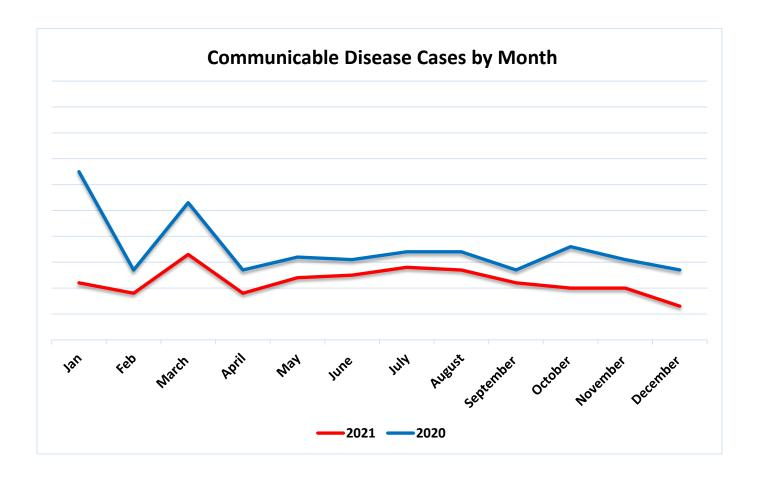


## Women, Infants, & Children



#### **Public Health Outreach**





The charts above do not include COVID-19 cases, you will find that data in the table below. Please note the sustained spike in cases beginning in August.

	2021 COVID-19 Cases										
Jan	Feb	March	April	May	June	July	Aug	Sept	Oct	Nov	Dec
794	248	226	202	89	22	105	1009	1459	878	768	1352

#### *Immunizations*

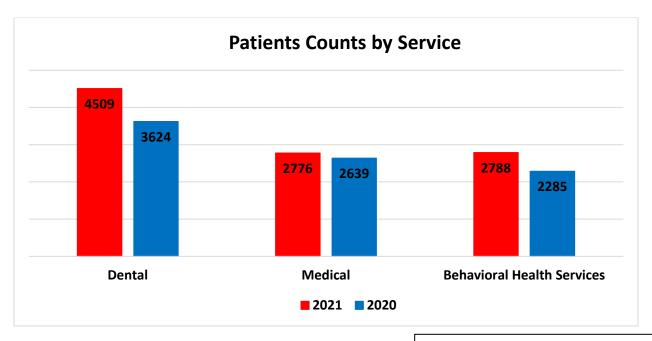
2021 Immunizations				
Flu	1943			
Tdap/dtap	982			
Нер В	362			
MMR	326			
Varicella	329			
Meningitis	462			
Meningitis B	253			
Polio	372			
Gardasil	312			
COVID-19	21,808			
	(majority Pfizer, majority of residents have received at least 2 doses)			

# Planning, Education, & Promotion

Traffic/Community Safety				
Community Events	6			
# of car seats	66			
# of traffic fatalities	5			
Bike Safety Education 0				
Get Healthy Knox County (Creating Healthy Communities)				
Community Events	15			
Workplace Wellness				
# of wellness committees	6			
# of work place initiatives	3			
# of work place policy changes	0			

Health/Wellness Screenings	0		
KSAAT (Drug Free Communities)			
Hidden in Plain Sight	7		
KSAAT Community Events	8		
TAC Events	28		
Narcan kits distributed (including First Responders, Services Agencies, and public)	250		
School-based education	0		
Tobacco/Cessation			
Prevention/Education	8		
Mommy & Me enrollment	1		
Cessation enrollment	73		
% quit (combined Mommy & Me and Cessation clients)	32%		
School-based education			
Nutrition	1		
Puberty/Hygiene	0		
Safety	2		
Tobacco/Cessation	5		
Handwashing	0		
Social Media/Website			
Facebook Posts	569		
Facebook Average Reach	129,175		
Facebook Average Engagement	14,524		
Website Traffic – Top Pages	1) COVID-19		
	2) Main/Index		
	3) COVID-19 Vaccination		

# **Community Health Center**



Mental Health Counseling – 2,436 Substance Abuse Counseling - 352

Patient Counts	2021 Total	2020 Total	2019 Total
Total Patients	5,959	5,786	6,266
Visit Count (count does not include immunizations)	10,960	5,472	
New Patients	1,734	1,645	1,464
Sliding Fee Patients @ 100% of FPL	1,055	1,784	1,739