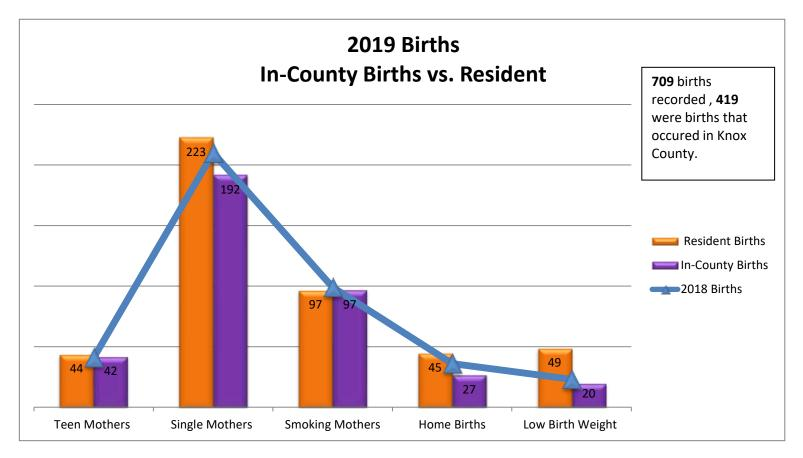
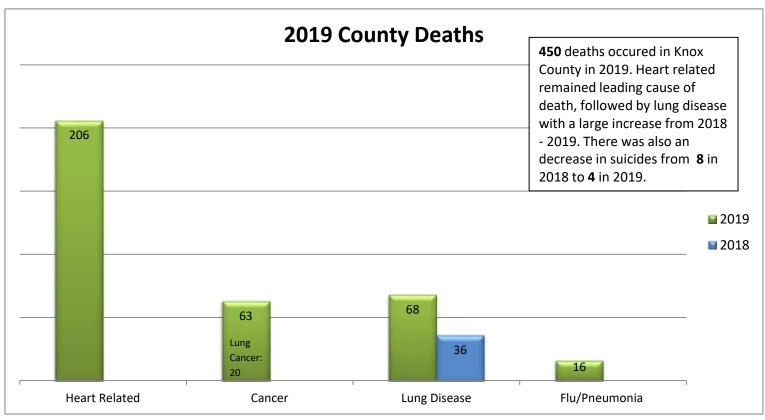


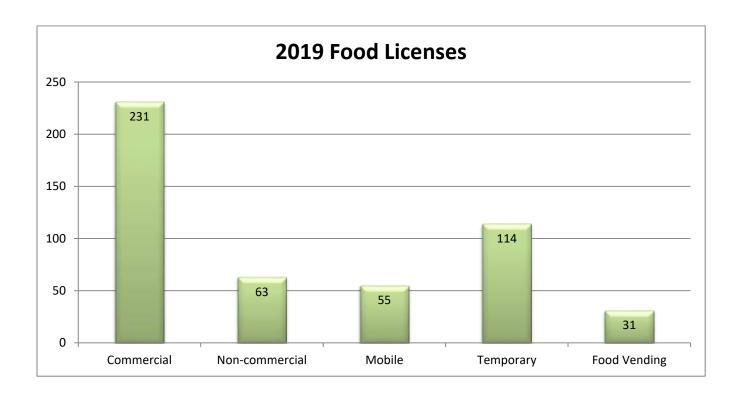
Knox County Health Department
Annual Statistics Report
2019

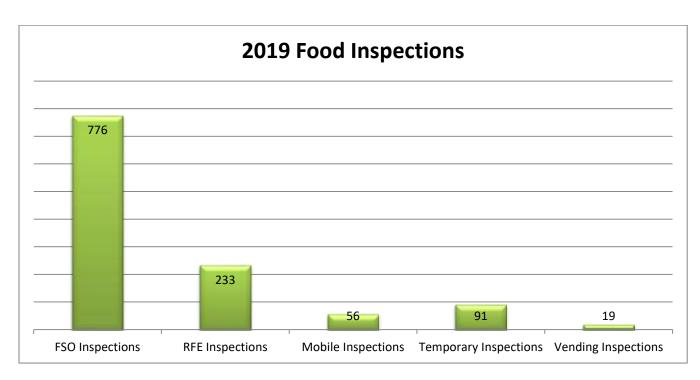
Vital Statistics

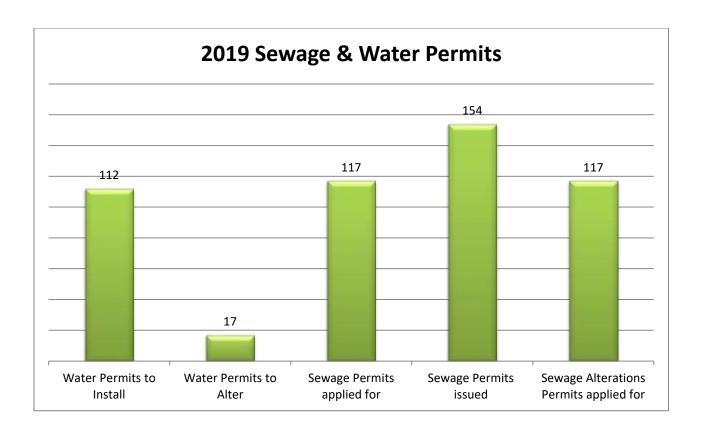




Environmental Health

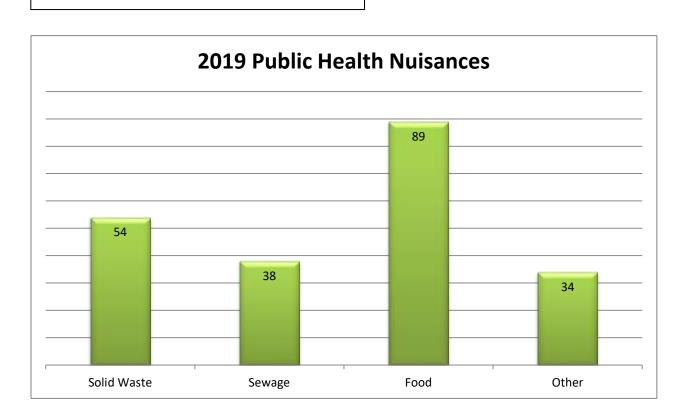


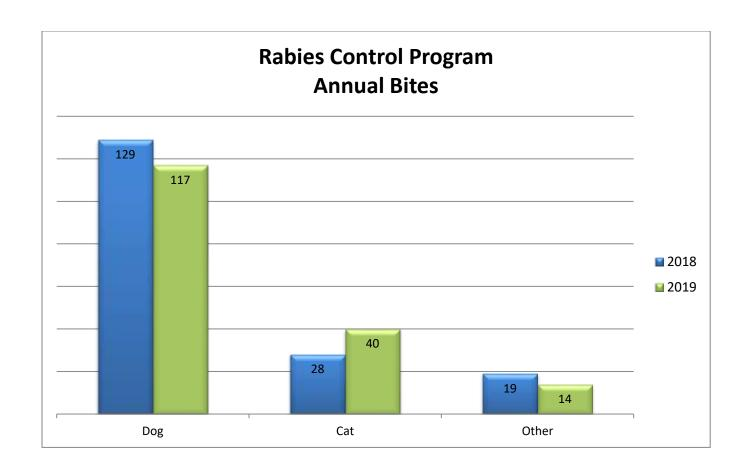




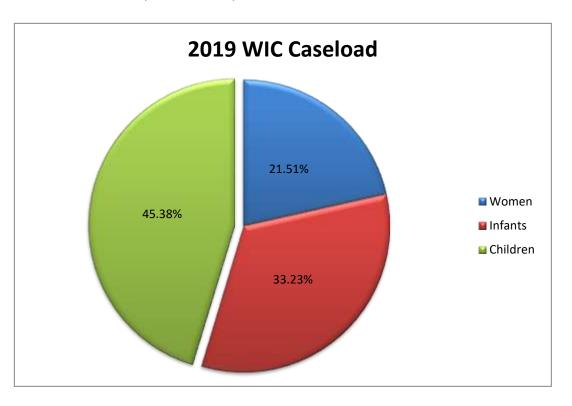
Total Water Inspections – 207

Total Sewage Site Evaluations/Inspections – 174





Women, Infants, & Children

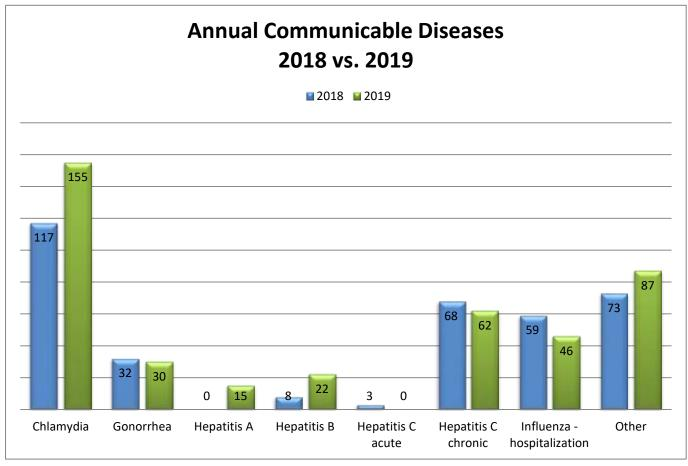


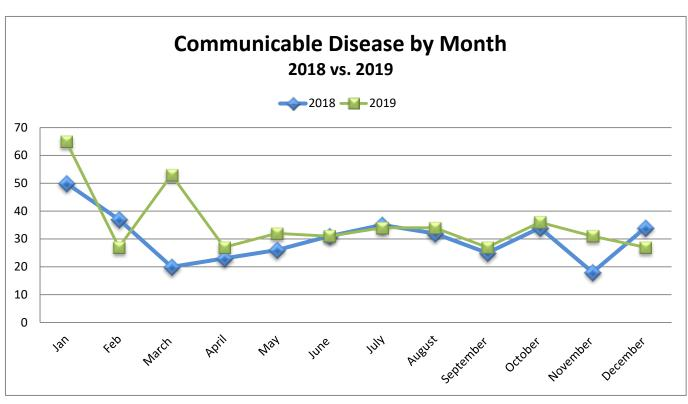
WIC's total average caseload for 2019 was **930**, this is a **6.7%** decrease in caseload from 2018.

In 2019, nearly **2,000** individuals received some form of nutrition education (Group, Individual, High-Risk).

491 referrals made to Community Health Center

Public Health Outreach





Immunizations

Immunization Type	Vaccines given
Flu	1490
Tdap/dtap	1456
Нер В	520
Нер А	1014
MMR	502

Planning, Education, & Promotion

People reached via social media (Knox County and beyond) – 413,511

Website visits – **58,865**

New smoking cessation clients - 100

Car seats given to residents through Ohio Buckles Buckeyes program $-\,69$

52 community-based presentations, **22** school presentations, and **28** community events

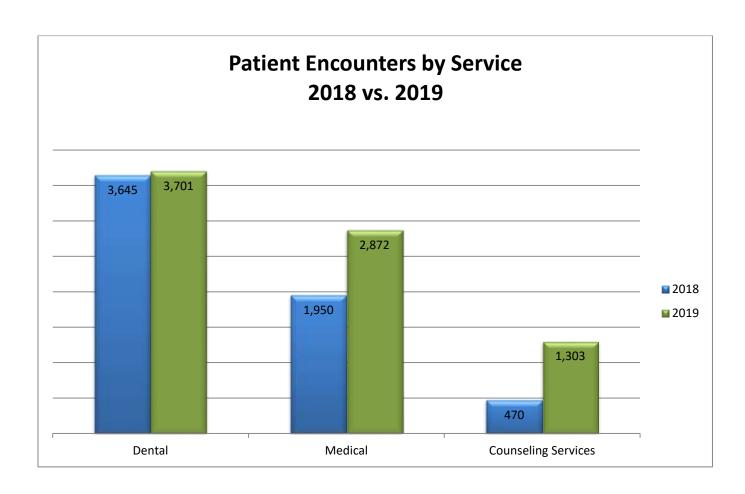
Traffic fatalities – 7

PEP Highlights:

- Fredericktown Community Garden at Fredericktown High School
- Official opening of Harmony Playground
- Tobacco 21 & prevention & intervention work on vaping/nicotine products

- Increases in hygiene & puberty classes at area schools and handing out hygiene kits for students
- 10 clients enrolled in pilot Produce Prescription program
- YMCA Preschool certified as a Ohio Health Program
- Substantial increase online & social media presence for KCHD and CHC

Community Health Center



Patient Counts	2019 Total	2018 Total
Total Patients	6,266	2,885

Visit Count (including	8,212	5,052
Immunization visits)		
New Patients	1,464	645
Sliding Fee Patients	3,054	1,470
Sliding Fee Patients	1,739	830
@ 100% of FPL		